ROUSE HOUSE

OLD SAW MILL PLACE • BELL LANE AMERSHAM • HP6 6FA

FULLY FITTED OFFICES TO LET 5,139 SQ FT (477.43 SQ M)

DESCRIPTION

Rose House is a high specification, detached modern office building in a business park setting with excellent parking.


The offices provide the opportunity for an occupier to lease good quality, fully fitted accommodation ready for occupation.

The available offices cover the entire ground floor, providing a mixture of open plan work areas, meeting rooms, kitchens and breakout areas.









ACCOMMODATION

	sq ft	sq m
Ground floor	5,139	477.43
Total	5,139	477.43

approx NIA

TERMS

The offices are available by way of a sublease for a term to November 2026.





KEY BENEFITS



FULLY FITTED OFFICES READY FOR OCCUPATION



LED LIGHTING



VRF AIR CONDITIONING



SUSPENDED CEILINGS



MALE, FEMALE & DISABLED WCS



OPEN PLAN AREAS



MEETING ROOMS



NG CARPETED IS THROUGHOUT



FITTED KITCHEN



BREAKOUT AREA



DOUBLE GLAZING



21 ON-SITE CAR PARKING SPACES



RENT

Upon application



RATES

Rateable Value: £98,500.
Interested parties should make their own enquiries of the Local Rating Authority to confirm actual rates payable.



EPC

C73 – valid until 30 August 2028

LEGAL COSTS

Each party is to bear their own legal costs.

4

LOCATION

OLD SAW MILL PLACE BELL LANE, AMERSHAM HP6 6FA

The property is located between the affluent towns of Amersham and Little Chalfont, approximately 30 miles to the north west of central London. Little Chalfont provides a range of local amenities including Costa, Wenzel's Bakery and Tesco Express, along with a number of independent cafes and shops.

Chalfont & Latimer Station is just under 1 mile to the east of the property, providing both London Underground services via the Metropolitan line and main line National Rail services with a fastest journey time to London Marylebone of approximately 33 minutes.

Junction 18 of the M25 Motorway is approximately 4 miles to the east of the property and Junction 2 of the M40 is approximately 7.4 miles to the south.





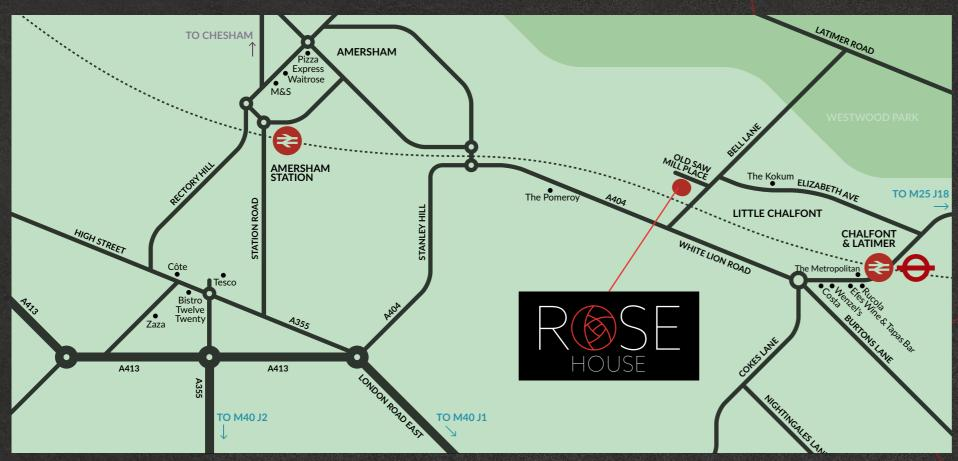








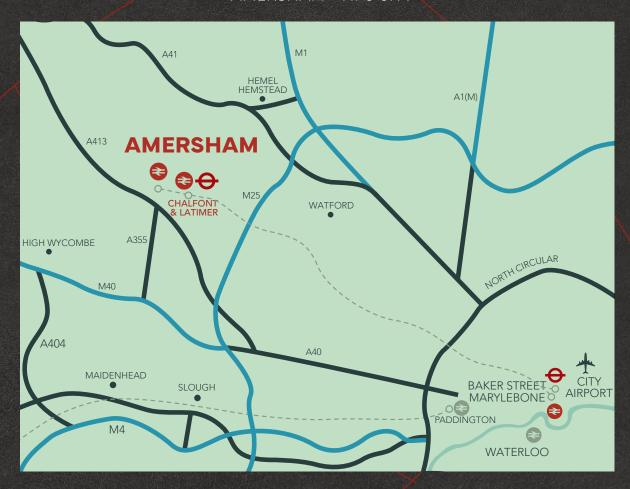








OLD SAW MILL PLACE • BELL LANE AMERSHAM • HP6 6FA



Travel distances / times

	miles / mins
Chalfont & Latimer Station	1 mile
M25 Junction 18	4 miles
M40 Junction 2	7.4 miles
London Marylebone (National Rail)	33 mins
Baker Street (Metropolitan Line)	48 mins

For further information contact:



MATT WALTERS matt.walters@altusgroup.com 07976 681 953

MISREPRESENTATION ACT Altus Group (UK) Limited trading as Altus Group for themselves and for their vendors or lessors of this property whose agents they are, give notice that: (1) these particulars are set out as a general outline, for the guidance of prospective purchases or lessees and do not constitute the whole or any part of an offer or contracts: (2) all descriptions, dimensions, references to conditions, necessary permissions for use and occupation and other details contained therein are given without responsibility and prospective purchasers or lessees must not rely on them as statements or representations of fact, and must satisfy themselves by inspection or otherwise as to their accuracy: (3) no employee of Altus Group has any authority to make or given any representation or warranty or enter into any contract whatever the relation to the property: (4) rents or prices quoted in these particulars may be subject to VAT in addition. October 2022