STATION HILL READING

Stop, Collaborate & Listen. **ONE STATION HILL** 275,000 SQ FT

SUSTAINABLE EXCELLENCE





Fifteen floors of 'my-work-spaceis-better-thanyour-work-space'.

ONE STATION HILL WILL PROVIDE OVER 275,000 SQ FT (25,600 SQ M) OF BEST-IN-CLASS WORKSPACE IN AN ICONIC DESIGN-LED BUILDING, **DIRECTLY OPPOSITE READING STATION.**

Arranged over lower ground, ground and fifteen upper floors, ONE Station Hill sits within a new curated district and provides the ultimate platform for companies to win the war-for-talent, as well as provide for the highest standards of wellbeing.


Welcome. There's plenty going on behind the smiles.

WHILE FIRST IMPRESSIONS MATTER, THE ENTRANCE TO A BUILDING NEEDS TO GO BEYOND THE SUPERFICIAL. IT NEEDS TO PROVIDE DEPTH OF PURPOSE AND A SERVICE-LED EXPERIENCE.

ONE Station Hill's double-height reception can be accessed on multiple levels from both Station Hill Square and Garrard Street.

The voluminous space will be managed by a helpful and enthusiastic concierge service, working hard to ensure a seamless experience for both occupiers and visitors.

Beyond the reception desk; meeting rooms, a café and co-working spaces will create active and bustling spaces that will energise the building.





Directly opposite Reading Station



Meeting rooms



Double-height reception



Co-working spaces



Concierge services



Integrated café







Well cared for.





AirRated™

WELLBEING IN THE WORKPLACE IS VITAL. Targeting Platinum level for WELL A HAPPY AND HEALTHY WORKFORCE IS MORE PRODUCTIVE, MORE ENGAGED AND TAKE FEWER SICK-DAYS.

ONE Station Hill's facilities are designed to encourage a positive, healthy work lifestyle.

and Cycling Score certifications, ONE Station Hill provides an optimum environment and opportunities for people to integrate wellbeing activities into their work day, to the benefit of both employees and employers.



Health studio and fitness facilities



Generous showering and changing facilities



Secure cycle parking and maintenance hub



Rooftop yoga and fitness classes



WELL Building Institute target: 'Platinum'



Ventilation performance - air change of 12 litres/ person every second



ESG+R ready







Sustainable excellence.

ENVIRONMENTAL FEATURES THAT DON'T COMPROMISE PERFORMANCE.

ONE Station Hill has been designed to the highest specification, providing a best-in-class environment for occupiers.







BREEAM Outstanding target



All-electric building / Air source heat pumps



EPC target: 'A'



20% more efficient lighting than BCO standards



8% lower emissions than comparable **Grade A office stock**




Net Zero Carbon -Whole Lifecycle




10% more efficient glazed façade than BCO standards



Provision for future heat network integration







EQUIEM



Desk / meeting room booking with real-time availability



Visitor management



Contactless entry



Lift destination control



Climate control



Lighting control



Occupancy analysis



Pre-order food to avoid queues



Book fitness classes

Smart building.

EMBRACING INTUITIVE TECHNOLOGY IN A POST-COVID WORKING LANDSCAPE MAKES PERFECT SENSE.

People are more conscious than ever about how they interact with the spaces they occupy.

The ONE Station Hill app will allow users to contactlessly control their environment throughout the day, from room temperature and brightness, to booking spaces and ordering food.



Future-proofing is built into ONE Station Hill's design with a target to achieve 'Platinum' Wired Score - the highest possible award.









Whoever said "it's lonely at the top," clearly didn't have a top worth visiting.



From taking in the views with your morning coffee, a casual meeting or brainstorm, or hosting a client event in the evening, the outdoor terrace space offers a multitude of benefits.

CloudONE - The 15th floor lounge and terrace provide space for all building occupiers to meet, connect and network, creating a lasting community of like-minded people.



15th floor communal rooftop terrace (4,596 sq ft / 427 sq m)



CloudONE - 15th floor rooftop lounge



8th floor private terrace (3,853 sq ft / 360 sq m)



Direct access to two acres of new curated public realm



Part of the new Station Hill community







soffit:

Atypical typical floors.

WITH GENEROUS FLOOR PLATES UP TO 21,000 SQ FT, **ONE STATION HILL PROVIDES THE MOST** FLEXIBLE WORKSPACE, **ALLOWING OCCUPIERS** TO DESIGN WORKING **LAYOUTS THAT BEST SUIT** THEIR NEEDS.



Occupancy level: 1:8 sq m



Planning grid: 1.5m x 1.5m



Up to 21,000 sq ft floor plates



Floor void: 150mm



Floor-to-ceiling glazing



Floors divisible up to 4 parts





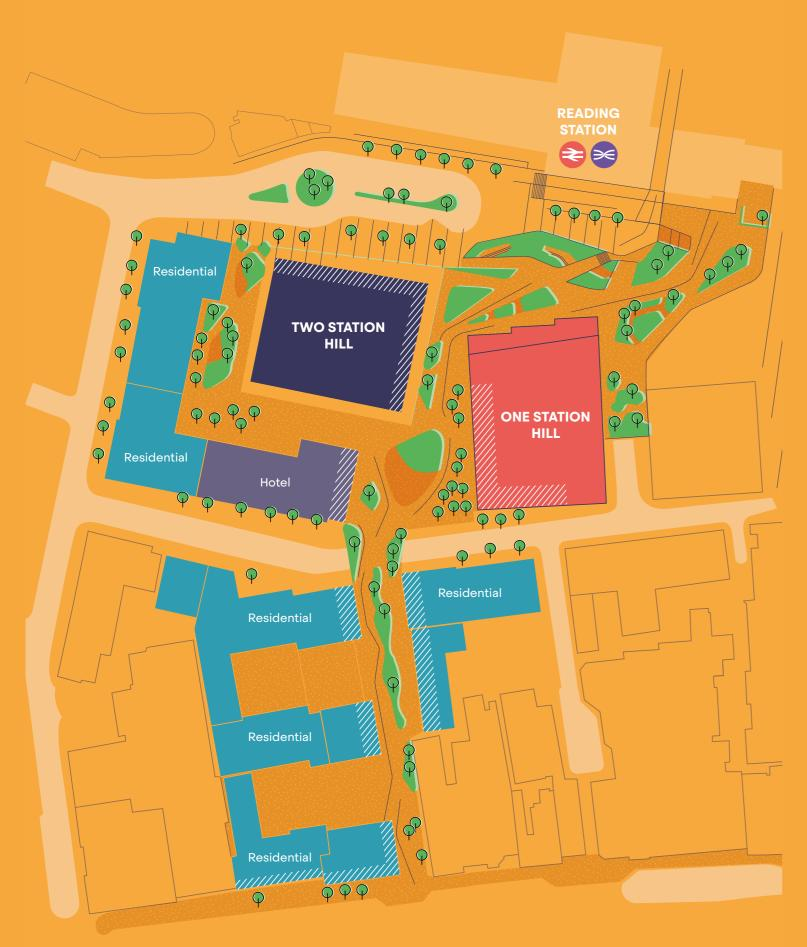




Big space for big businesses (and small ones too). 625,000 sq ft of collaborative work space.

STATION HILL FOCUSES ON BEST-IN-CLASS, HIGH SPECIFICATION WORK SPACE.

Station Hill's commercial offering will create a prominent and welcoming landmark, directly opposite Reading station.



/// Active frontage retail, leisure and F&B space.

Station Hill.

Work space

625,000 SQ FT (58,065 SQ M)

Retail, Leisure and F&B

95,000 SQ FT (8,825 SQ M)

Hotel

200 BEDS

Homes

1,300 RESIDENTIAL UNITS

Curated public space

2 ACRES

Car parking

850 SPACES



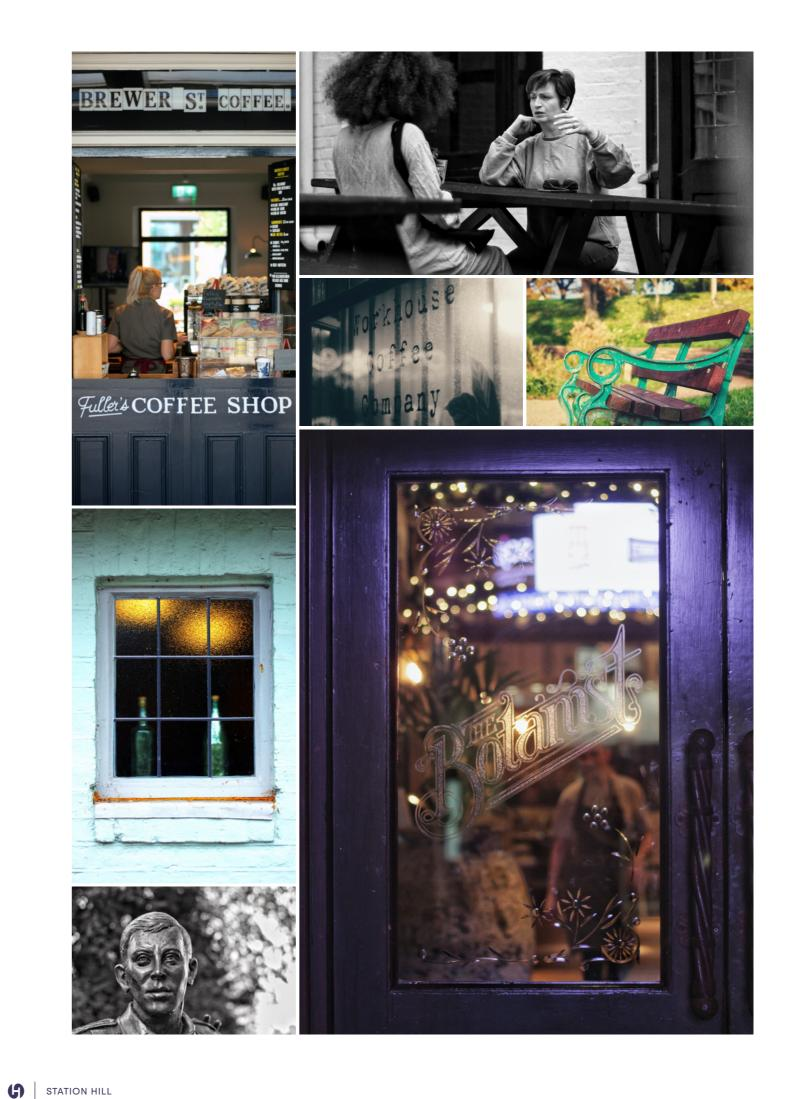


Hungry, hungry hipsters.

READING'S VIBRANT AND ENERGETIC CENTRE CATERS FOR ALL TASTES AND TRENDS THROUGHOUT THE DAY AND NIGHT.

It provides the amenities that Reading's dynamic population deserves. A mixture of fine dining, cocktail bars and street food make for an interesting and diverse culinary landscape.







Pitch perfection.

HOTELS

- 01 The Forbury
- 02 Ibis Hotel
- 03 Malmaison

LEISURE

- 04 Harris Shopping Arcade
- 05 The Hexagon Theatre
- 06 The Oracle Shopping Centre
- 07 Street Food Market
- 08 Vue Cinema

OUTSIDE SPACES

- 09 Abbey Ruins
- 10 Christchurch Meadows
- 11 Forbury Gardens
- 12 Kings Meadow

FITNESS


- 13 Buzz Gym
- 14 F45 Gym
- 15 Thames Lido


BARS & RESTAURANTS

- 01 Blue Collar Food
- 02 Browns Brasserie
- 03 Cerise
- 04 The Corn Stores
- 05 Las Iguanas
- 06 Lola Lo
- 07 London Street Brasserie
- 08 Marugame Udon
- 09 Miller & Carter
- 10 Oakford Social Club
- 11 Osaka
- 12 Pepe Sale
- 13 Royal Tandoori
- 14 Spinners
- 15 The Cocktail Club
- 16 Three Guineas

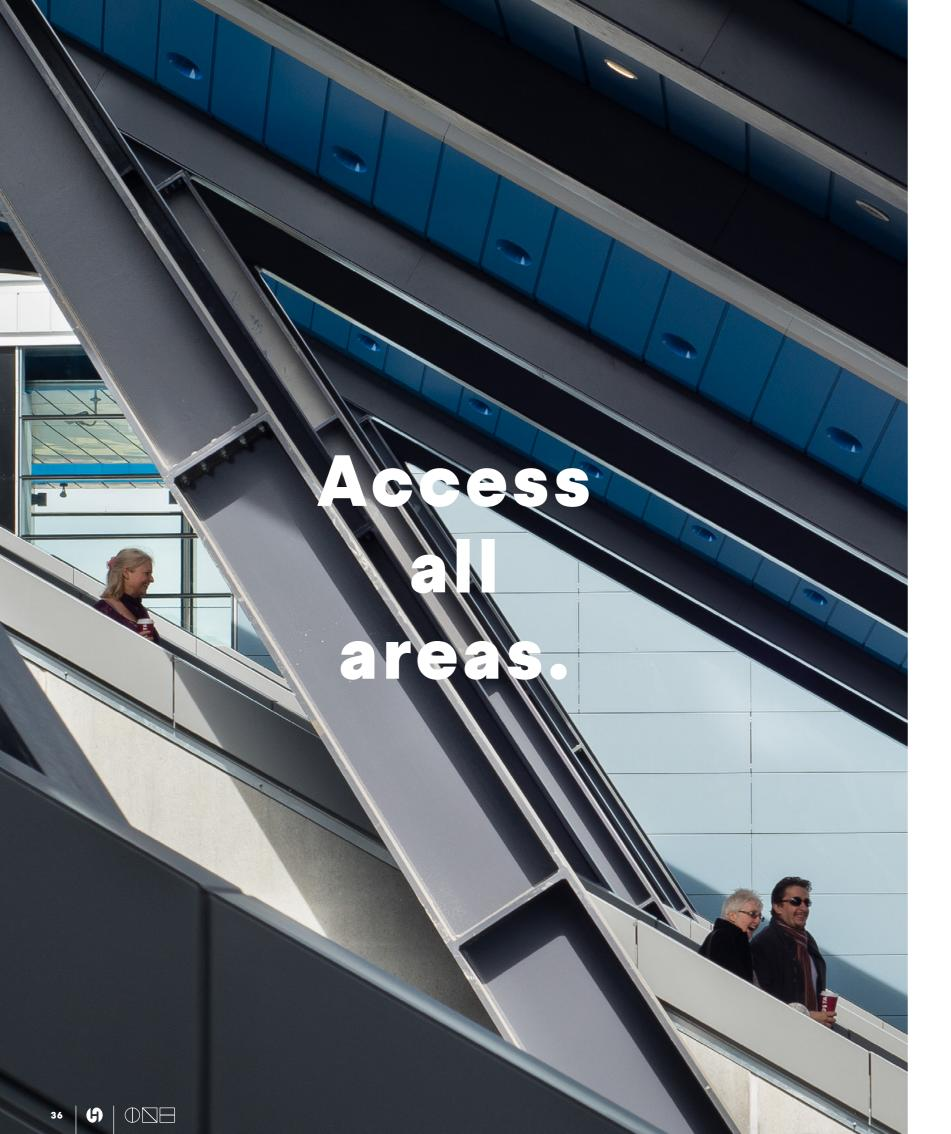
COFFEE SHOPS / CAFÉS

- 17 C.U.P.
- 18 Lincoln Coffee House 19 Nibsy's
- 20 Picnic Foods 21 Shed
- 22 Whittington's Tea Barge 23 Workhouse Coffee









STATION HILL SITS ADJACENT TO READING STATION PROVIDING LOCAL, NATIONAL AND CROSSRAIL ROUTES, **AND ACTS AS THE GATEWAY** TO THE REST OF THE TOWN.

Whatever your mode of transport, Station Hill's strategic location means you can spend less time getting to where you need to be, and more time doing what you need to do.



RAIL

Maidenhead	6 mins
Slough	11 mins
Oxford	23 mins
Windsor & Eton Central	29 mins
Heathrow	38 mins
Southampton	46 mins
Bristol	53 mins
Gatwick	76 mins
Birmingham Airport	82 mins
Birmingham	93 mins
Cardiff	94 mins

Paddington	24 mins	
Bond Street	27 mins	
Tottenham Court Road	28 mins	
Farringdon	32 mins	
Liverpool Street	34 mins	
Whitechapel	37 mins	
Canary Wharf	41 mins	

CROSSRAIL.CO.UK / NATIONALRAIL.CO.UK

24 minutes to London, every 4 minutes.

700+

average daily trains between Reading and **London Paddington**

(GWR.com)

20

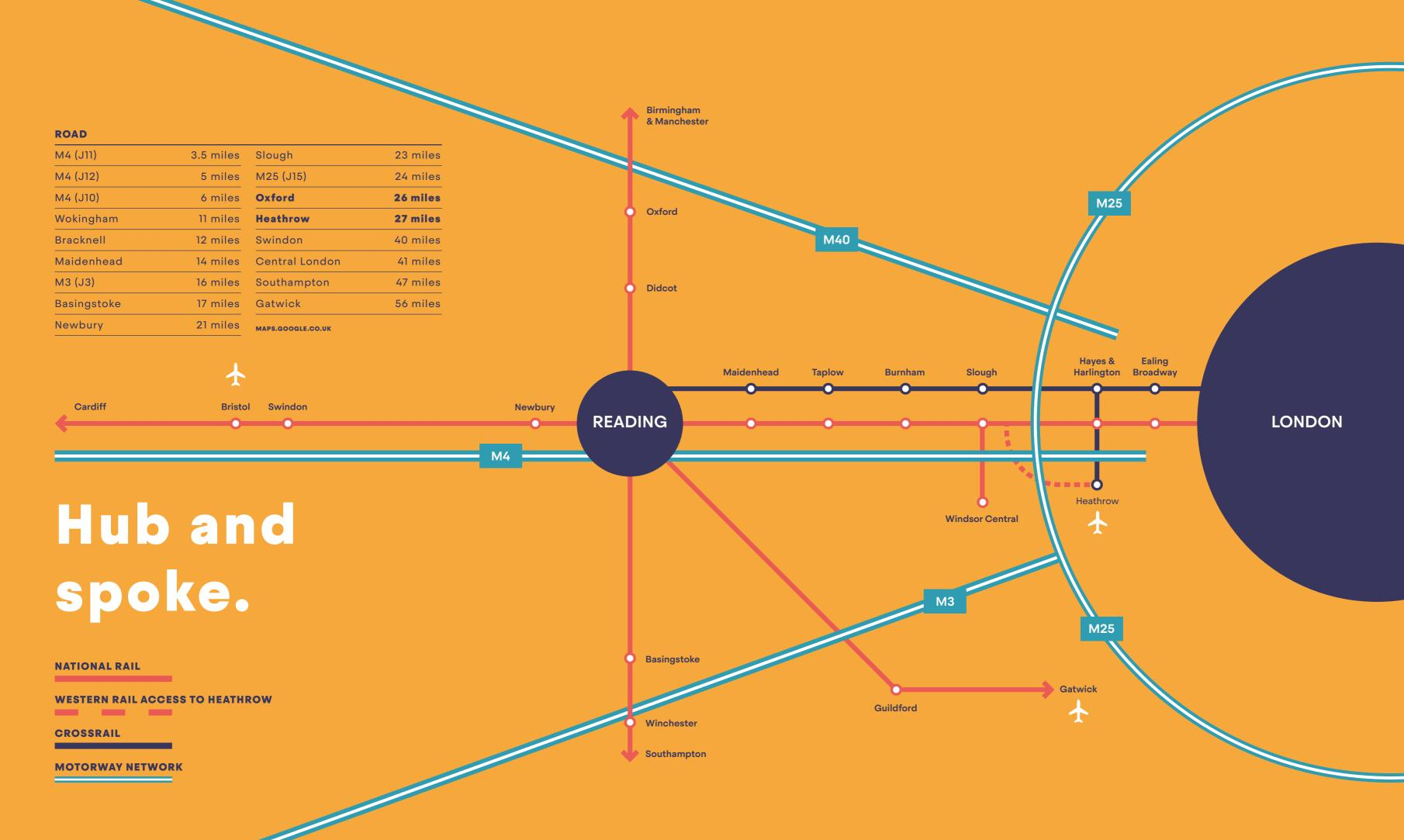
million passengers per year pass through Reading station

(networkrail.co.uk)

38

minutes direct train to London **Heathrow Airport**

via Crossrail





4.4M

people of working age within 60 mins of Reading by public transport



Ranked in the top 5 UK cities for good economic growth

(Demos-PwC Good Growth for Cities Index report)



Reading voted one of the best places for young adults to live and raise a family

(Compare the Market)

Reading ranked 2nd best place to live and work in the UK, of the largest 36 economic areas

(Demos-PwC)



Fastest growing economy in the Thames Valley over the last 20+ years

Work like a charm.

WITH OVER 15.000 IN READING FROM START-UPS TO SOME OF THE WORLD'S STRONGEST BRANDS, IT'S **ALREADY** KNOWN AS ONE OF THE MOST **ESTABLISHED CENTRES FOR BUSINESS IN THE WORLD, PARTICULARLY WITHIN THE** FIELDS OF SCIENCE AND TECHNOLOGY.

BUSINESSES CHOOSING TO BE businesses need, from its capital

READING BUSINESS OCCUPIERS INCLUDE:

BARCLAYS	B A BAYER E R	<u>IBDO</u>	<u>BULLITT</u>
cisco	Deloitte.	Environment Agency	ERICSSON
EY	Grant Thornton	(hp	Н SBC
≣IQVIA	JACOBS	KPMG	Microsoft
NetworkRail	ORACLE	[∰] PEPSICO	_ pwc
Symantec	THALES	Thames	
	verizon√	Virgin media	









Reading made the fastest economic recovery from the pandemic in the UK

(EY's Regional Economic Forecast)



Reading has among the highest productivity per worker (GVA) in the UK

Top 5

Reading ranked top 5 performing innovation economies in the UK, 2022

(Centre for Cities/Connected Places Catapult)

Top 10

Reading voted top 10 places to live by the Sunday Times in 2022




Reading has the 7th best qualified workforce in the UK, 5th for it's share of graduates

(Centre for Cities 2021)



SCHEDULE OF ACCOMMODATION

USE	IPMS3 SQ M	IPMS3 SQ FT
CloudONE LOUNGE & TERRACE	616	6,632
		10,130
PRIVATE TERRACE	71	764
WORK SPACE	1,662	17,892
WORK SPACE	1,606	17,283
WORK SPACE	1,606	17,287
WORK SPACE	1,606	17,286
PRIVATE TERRACE	358	3,853
WORK SPACE	1,948	20,968
FLEX SPACE	1,674	18,017
FLEX SPACE	1,277	13,748
MAIN RECEPTION	524	5,640
		6,311
RETAIL / F&B	661	7,115
RECEPTION	50	538
		1,830
GYGLE STORE / SHOWERS	390	4,200
LEX SPACE	25,684	276,470
	785	8,449
	2,055	22,123
	CloudONE LOUNGE & TERRACE WORK SPACE FLEX SPACE FLEX SPACE MAIN RECEPTION FLEX SPACE RETAIL / F&B RECEPTION FITNESS CLUB CYCLE STORE / SHOWERS	CloudONE LOUNGE & TERRACE WORK SPACE PRIVATE TERRACE Y1 WORK SPACE WORK SPACE 1,662 WORK SPACE WORK SPACE 1,662 WORK SPACE 1,662 WORK SPACE 1,666 WORK SPACE 1,606 WORK SPACE 1,606 WORK SPACE 1,606 WORK SPACE 1,606 WORK SPACE 1,608 WORK SPACE 1,948 FLEX SPACE 1,674 FLEX SPACE 1,674 FLEX SPACE 586 RETAIL / F&B 661 RECEPTION FITNESS CLUB CYCLE STORE / SHOWERS 390 LEX SPACE 25,684



ALL AREAS ARE APPROXIMATE. TAKEN FROM THE RELEVANT GENERAL ARRANGEMENT DRAWINGS.

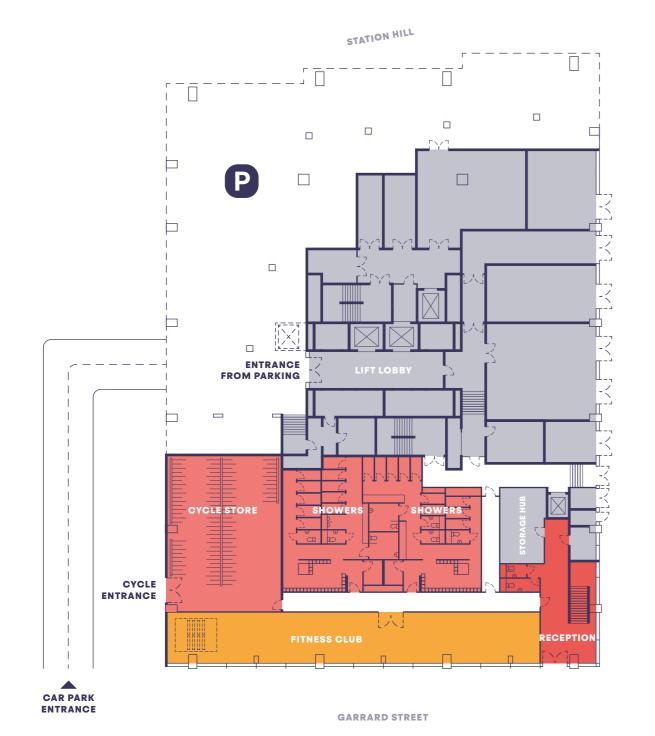




LOWER GROUND FLOOR

RECEPTION 50 SQ M / 538 SQ FT FITNESS CLUB 170 SQ M / 1,830 SQ FT CYCLE STORE/SHOWERS 390 SQ M / 4,200 SQ FT







PLAN NOT TO SCALE - INDICATIVE PURPOSES ONLY. ALL AREAS ARE IPMS3.

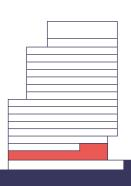
GROUND FLOOR













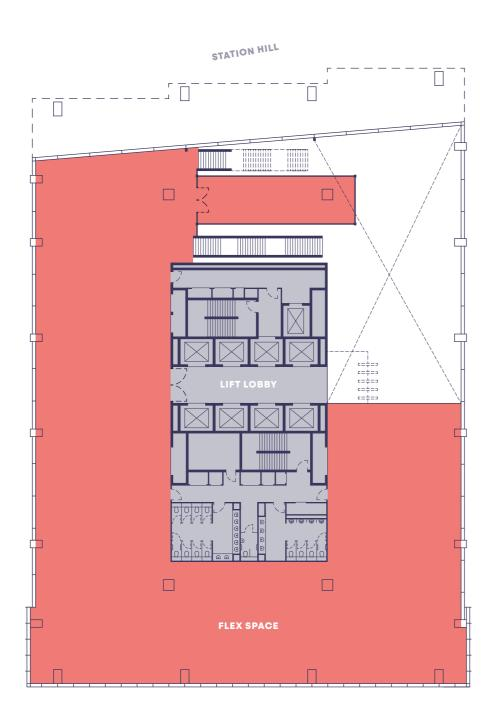
FLEX SPACE 1,277 SQ M / 13,748 SQ FT



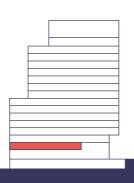
SECOND **FLOOR**

FLEX SPACE 1,674 SQ M / 18,017 SQ FT





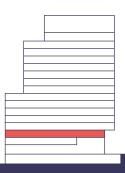
GARRARD STREET





FLEX SPACE

STATION HILL



PLAN NOT TO SCALE - INDICATIVE PURPOSES ONLY. ALL AREAS ARE IPMS3.



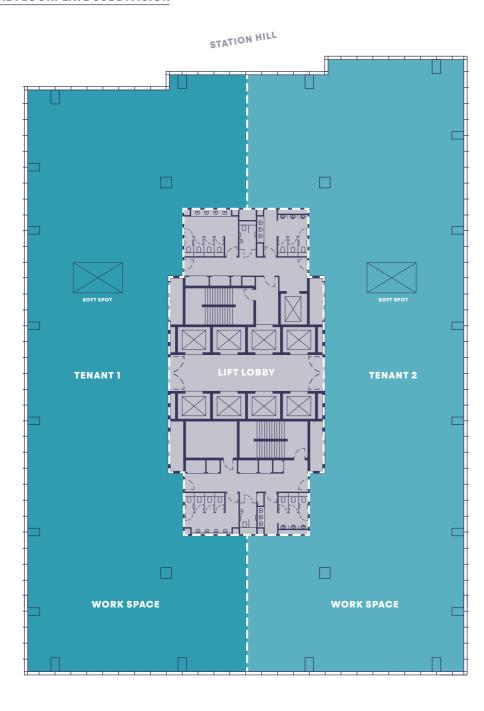


THIRD - SEVENTH **FLOORS**

WORK SPACE

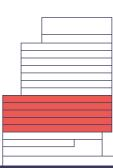
1,948 SQ M / 20,968 SQ FT

POTENTIAL FLOORPLATE SUBDIVISION



GARRARD STREET

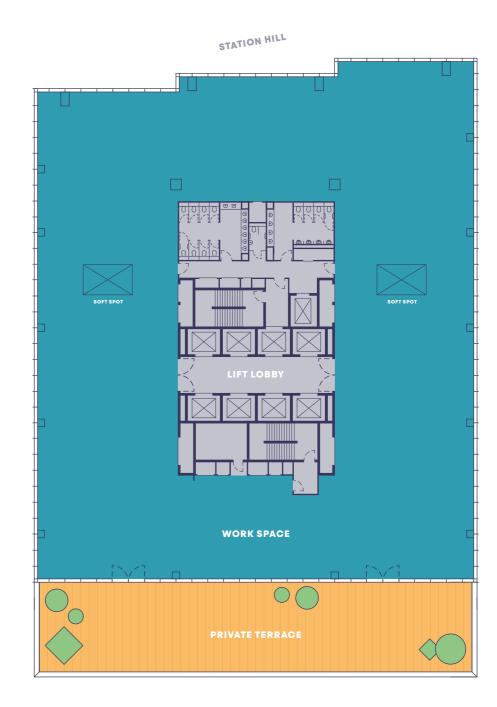
PLAN NOT TO SCALE - INDICATIVE PURPOSES ONLY. ALL AREAS ARE IPMS3.



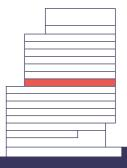
EIGHTH FLOOR

WORK SPACE 1,606 SQ M / 17,286 SQ FT PRIVATE TERRACE 358 SQ M / 3,853 SQ FT







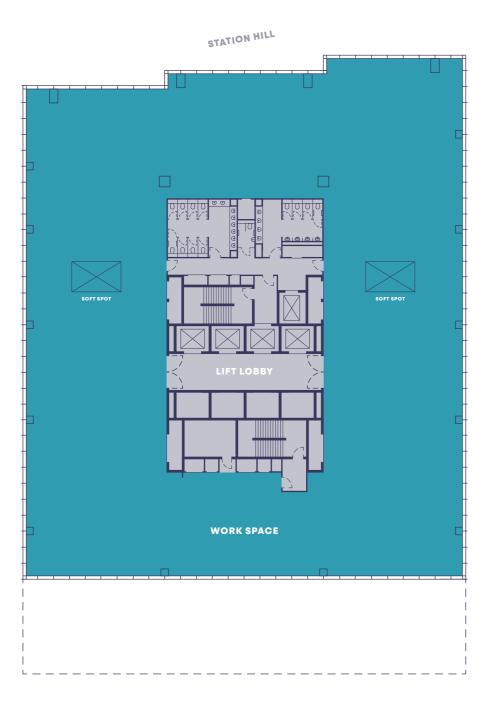




NINTH & TENTH FLOORS

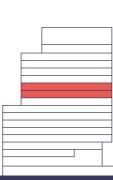
WORK SPACE

1,606 SQ M / 17,287 SQ FT



GARRARD STREET

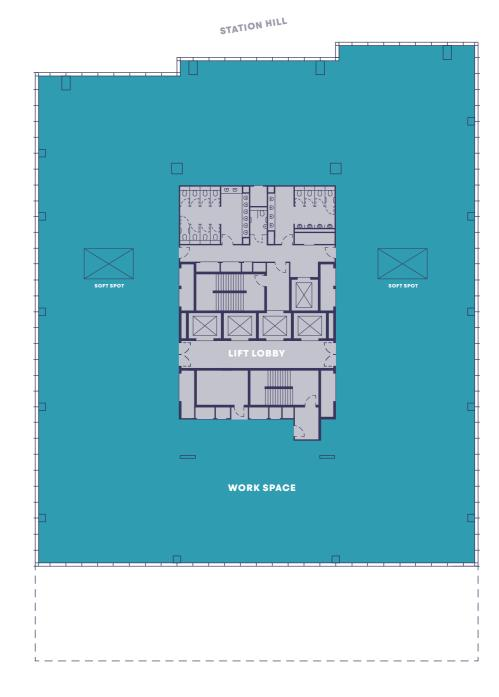
PLAN NOT TO SCALE – INDICATIVE PURPOSES ONLY. ALL AREAS ARE IPMS3.



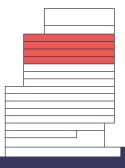
ELEVENTH - FOURTEENTH FLOORS

WORK SPACE

1,662 SQ M / 17,892 SQ FT



GARRARD STREET







FIFTEENTH FLOOR

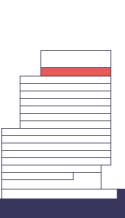


WORK SPACE	941 SQ M / 10,130 SQ FT
PRIVATE TERRACE	71 SQ M / 764 SQ FT
CloudONE LOUNGE & TERRACE	616 SQ M / 6,632 SQ FT















SUMMARY **SPECIFICATION**

PLANNING GRID

- 1.5 x 1.5m

FLOOR HEIGHTS

- **Ground** = 4.52m floor to u/s soffit 5.0m floor-to-floor
- **Level 01-13** = 3.62m floor to soffit 4.1m floor-to-floor
- **Level 14** = 3.62m floor to soffit 4.5m floor-to-floor
- **Level 15** = 5.13m floor to u/s soffit 6m floor-to-floor

SUSTAINABILITY

- 8% lower emissions than comparable Grade A office stock
- 10% more efficient glazed façade than BCO standards
- All-electric building / Air source heat pumps
- 20% more efficient lighting than BCO standards
- Smart building technology ready
- Provision for future heat network integration
- Net zero carbon ready

TARGETED CERTIFICATIONS

- BREEAM UK 2018 New Construction Commercial: 'Office Shell Excellent' + 'Tenant fit-out Outstanding' = BREEAM Outstanding
- WiredScore 'Platinum'
- ActiveScore 'Platinum'
- WELL Score 'Platinum'
- AirRated Score 'Platinum'
- EPC rating 'A'

OCCUPANCY

- 1 person / 8 sq m (86 sq ft)

LIFTS

- Eight 26-person destination-controlled lifts
- One Goods lift
- One Accessible Platform lift

AIR MOVEMENT PERFORMANCE

- Offices and reception areas: up to 12 litres/second/person
- WCs, showers and changing: 10 air changes per hour



LEVEL 15

WCs

- WCs (Superloos for CloudONE lounge) = 2
- Female = 6
- Male = 3 WCs / 3 urinals
- Accessible = 1

LEVEL 14 - 08

WCs

- Female = 8
- Male = 4 WCs / 4 urinals
- Accessible = 1

LEVEL 07 - 03

WCs

- Female = 8
- Male = 6 WCs / 6 urinals
- Accessible = 2

LEVEL 02 & 01

WCs

- Female = 8
- Male = 4 WCs / 4 urinals
- Accessible = 1

Level 01 meeting room

- Approx. 18-person meeting room

GROUND LEVEL

- WCs (Superloos) = 2
- Reception seating = 2 spaces
- Turnstiles = 4 standard + 1 accessible

LOWER GROUND LEVEL

Cycle Room

- Bike numbers = 194 (two-tier and folding bike numbers)
- Mobility Scooter spaces = 3 (with 3 charging points)
- Lockers = 30
- Charging lockers = 36

Female Changing Room

- Lockers = 93
- Showers = 11 + 1 Accessible
- WCs = 2 + 1 Accessible

Male Changing Room

- Lockers = 93
- Showers = 11 + 1 Accessible
- WCs = 1 + 2 urinals and 1 Accessible

Drying Room

- Flexible hook arrangements
- Space for shoes and sitting

- Capacity = 60 maximum occupancy

Tenant Storage Hub

- Amazon Lockers = Approx. 116
- Possible refrigerator space = 4

Waste Room

- Bins = 31 (Office & Retail)

Post Room

- 12 sq m (130 sq ft)

Car Parking

- Ratio of 1:2,000 sq ft







A DEVELOPMENT BY





ARCHITECTS

Gensler

LDĀDESIGN

LANDSCAPE ARCHITECT

MASTERPLAN/ PODIUM ARCHITECT

CALLISON?TKL

RETAIL CONSULTANT

Distrkt.

FURTHER INFORMATION

hatch

TOM FLETCHER

0118 933 1303 tom@hatch-re.com

CHARLIE BENN

0118 933 1303 charlie@hatch-re.com



OLLIE MCLEOD

020 7399 5612 ollie.mcleod@eu.jll.com

STUART AUSTIN

07912 299 725 stuart.austin@eu.jll.com

Misrepresentation Act 1967: At the time of printing the contents of this brochure were believed to be correct but cannot be guaranteed and are expressly excluded from any contract. 2022.

Designed by Siren. S012214. sirendesign.co.uk





The equivalent of 20 recycled coffee cups created this brochure!



ONE.STATIONHILL.CO.UK