

CHURCHILL PLACE - CANARY WHARF E14

FULLY FITTED-OUT OFFICES TO LET FROM 10,673 TO 124,871 SQ FT NO VAT ON RENT





CONTEMPORARY ARCHITECTURE IN A NEW GENERATION CANARY WHARF BUILDING



Designed by Kohn Pedersen Fox Architects, Twenty Churchill Place occupies a prominent site at Canary Wharf. Current availability ranges from 10,673 sq ft up to 124,871 sq ft of fully fitted office accommodation.

The striking entrance and contemporary reception offer an impressive welcome. The reception provides direct, covered access to the tube station as well as shopping facilities, and also benefits from a coffee stall for the use of all tenants.











OCCUPIERS BENEFIT FROM A HIGH LEVEL SPECIFICATION AND ON-SITE AMENITIES


- Good quality fitted space
- 4 pipe fan coil air conditioning
- Metal tile suspended ceilings
- 2.75m floor to ceiling height
- 1.5m planning grid
- LG7 lighting
- Raised floors (160mm overall)
- Leases available until October 2028
- Restaurant/café with terrace
- Generator & UPS available for tenant use






THE FLOORS BENEFIT
FROM HIGH QUALITY
FIT-OUTS, MAKING THE SPACE
READY FOR OCCUPATION



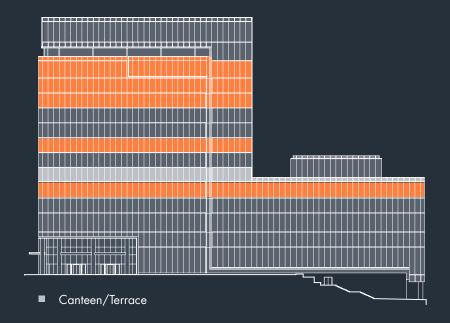









THE AVAILABLE FLOORS OFFER EXCEPTIONAL PANORAMIC VIEWS OVER CANARY WHARF



FLOOR	SQ FT	SQ M
Level 12	22,530	2,093
Level 11	22,573	2,097
Level 10	22,559	2,096
Part Level 7 (North)	11,104	1,032
Part Level 7 (South)	10,673	992
Level 4	35,432	3,292
TOTAL NIA	124,871	11,601

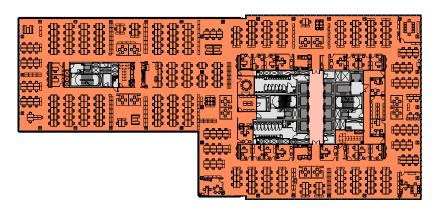
IPMS 3 floor areas available upon request.



FULLY FITTED-OUT HIGH QUALITY OFFICE ACCOMMODATION

LEVEL 4

Existing Fit-out Space Plan - 35,432 SQ FT (3,292 SQ M)



406 x Open Plan Workstations

18 x 1 Person Offices

2 x 2 Person Offices

12 x 4 Person Meeting Rooms

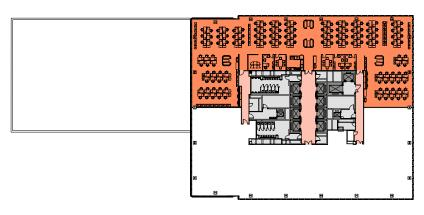
1 x 10 Person Meeting Room

2 x 6 Person Meeting Room

Total Occupancy – 428
Existing Occupancy Ratio
1:7.5 SQ M

PART LEVEL 7 (SOUTH)

Existing Fit-out Space Plan - 10,673 SQ FT (992 SQ M)



130 Open Plan Workstations

3 x 1 Person Offices

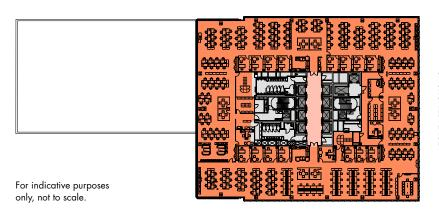
CHURCHILL PLACE

2 x 6 Person Meeting Rooms

Total Occupancy – 133 Existing Occupancy Ratio 1:7.5 SQ M

LEVEL 10

Existing Fit-out Space Plan - 22,559 SQ FT (2,096 SQ M)



238 x Open Plan Workstations

18 x 1 Person Offices

8 x 4 Person Meeting Rooms

1 x 12 Person Meeting Room

Total Occupancy – 256 Existing Occupancy Ratio 1:8 SQ M



A WORLD CLASS BUSINESS DESTINATION

Canary Wharf offers a multitude of vibrant restaurants, bars and a great array of shops and cafés. Local amenities including gyms, food markets and curated events compliment daily work life.

The building is nearby to Canary Wharf's new district, Wood Wharf, a mixed-use development which will provide a multitude of new, exciting retail offerings.













TIFFANY & Co. Waitrose









CANARY WHARF STATION OFFERS ACCESS TO THE JUBILEE LINE AND DLR, ALONG WITH THE ELIZABETH LINE UPON COMPLETION.



* Upon completion of the Elizabeth Line











TERMS

Subleases available through to October 2028. The building is not elected for VAT

VIEWINGS

Strictly through joint sole letting agent.

CUSHMAN & WAKEFIELD

ANDREW PARKER
020 3296 4288
andrew.parker@cushwake.com

TOM FAYERS
020 3296 4226
tom fayers@cushwake.com

CBRE

CHRIS VYDRA 020 7182 3143 chris.vydra@cbre.com

POLLY NORRIS 020 3257 6234 polly norris@cbre.com

The Mis-Representation Act 1967. Cushman & Wakefield and CBRE for themselves and for vendors or lessors of this property, whose agents they are, gives notice that: 1 The particulars are produced in good faith, but are a general guide only and do not constitute any part of a contract. 2 No person in the employment of the agent(s) has any authority to make or give any representation or warranty whatsoever in relation to this property. 3 The property is offered subject to contract and unless otherwise stated all rents are quoted exclusive of VAT. 4 Nothing in these particulars should be deemed a statement that the property is in good condition, or that any services or facilities are in working order. 5 Unless otherwise stated, no investigations have been made regarding pollution, or potential land, air or water contamination. Interested parties are advised to carry out their own investigations if required. January 2021.