
ABOUT DESCRIPTION LAYOUT AMENTIY HUB LOCAL AMENITIES LOCATION BUS ROUTE COMMUNITY CONTACT

ELM COURT



junction 16 | M27 8FF

3995 sq ft/371 sq m Ready to Move Into









junction 16 | M27 8FF

3995 sq ft/371 sq m Ready to Move Into

about_

Located just off the M60 Manchester orbital motorway, M60 Office Park offers a mixture of high quality offices along with Grade A headquarter type buildings. The Park is set in a landscaped environment with extensive onsite amenities, easy access and generous parking.












junction 16 | M27 8FF

3995 sq ft/371 sq m Ready to Move Into

Grade A Offices

2nd floor specification_

- _Grade A offices
- _DDA compliant
- Raised access floors
- _New air conditioning system
- _Fully fitted suite
- _New flat panel LED lights
- _EV Charging
- _Passenger lift
- _Generous parking, 9 car parking spaces included with the suite, further available with licence









junction 16 | M27 8FF

3995 sq ft/371 sq m Ready to Move Into


2nd floor actual layout

Suite A

- _Fully fitted with furniture
- _Kitchen with dining and break out area
- _2 x boardroom/training rooms
- _3 x 2 person offices
- _Fully cabled for power and data

Our internet access solution gives the M60 Business Park tenants_

- _Synchronous internet bandwidth options from 60mb t0 1gb
- Low latency guarantee which is perfect for VOIP & SIP







junction 16 | M27 8FF

3995 sq ft/371 sq m Ready to Move Into

onsite amenity hub_


















junction 16 | M27 8FF

3995 sq ft/371 sq m Ready to Move Into

local amenities_

- _Gated access to walking trail leading to Clifton Country Park
- _Good food pubs The Robin Hood and The Golden Lion situated across the road on the A666
- _Nearby Swinton Town Centre is the seat of local Government for Salford Council and includes major Supermarkets and Banks
- _Accommodation including Premier Inn and Worseley Marriott 5* within a 5 minute drive time.
- _High quality childcare in new state of the art facilities at Kids Planet















3995 sq ft/371 sq m Ready to Move Into

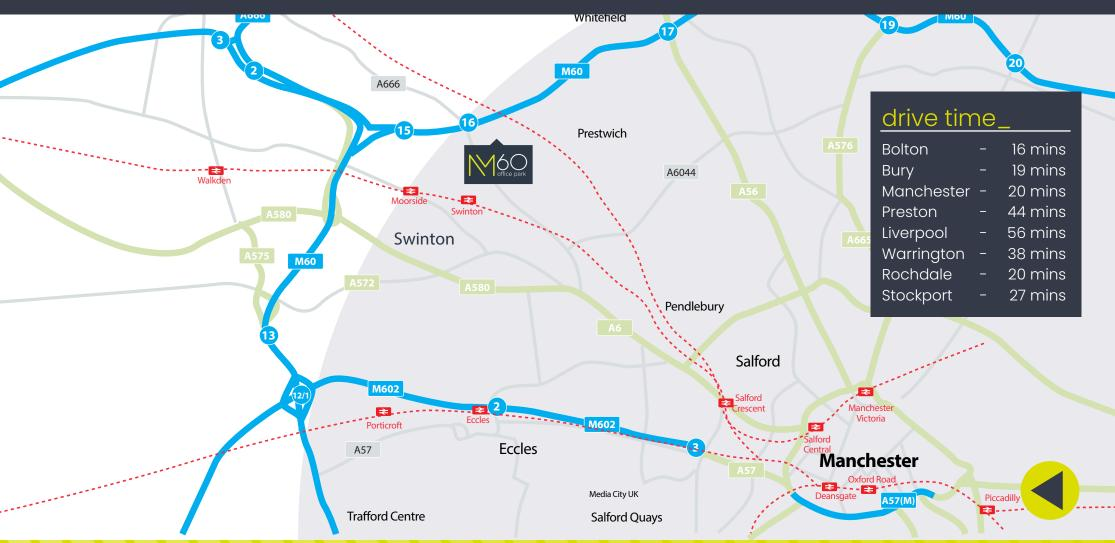








3995 sq ft/371 sq m Ready to Move Into







Rossall 8 X8 The

New Bailey

Shopping Way

Pendleton

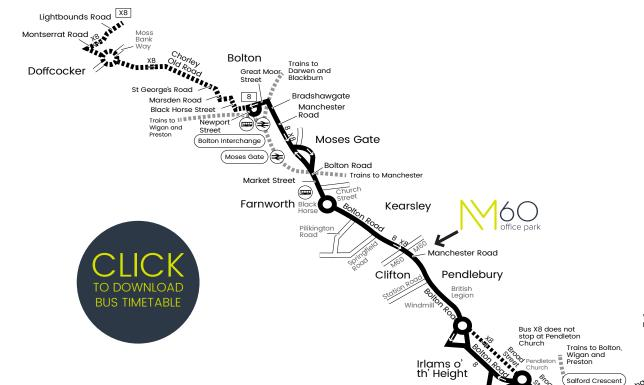
ELM COURT



junction 16 | M27 8FF

3995 sq ft/371 sq m Ready to Move Into

Jonnson Fola



Contains Ordnance Survey data @Crown copyright and database right 2010 ©0100022610 Transport for Greater Manchester 2020 Transport for Greater Manchester uses reasonable endeayours to check the accuracy of information published and to publish changes to information in a timely manner. In no event will Transport for Greater Manchester be liable for any loss that may arise from this information being inaccurate

8 X8

Key

- Bus route
- ■■■ Monday to Friday peak periods only
- Train line
- Tram line
- Direction of travel
- Bus station/connection point
- ₹ Train station
- Metrolink stop
- 8 Terminus









3995 sq ft/371 sq m Ready to Move Into

Join our community

Join our growing business community, companies currently located at M60 Office Park are_































junction 16 | M27 8FF

3995 sq ft/371 sq m Ready to Move Into

for viewings or further information please contact our joint agents_



Richard Wharton T: 0161 238 6227 M: 07970 938 698 richard.wharton@jll.com



Rob Yates T: 0161 455 3780 M: 07747 008 442 rob.yates@cushwake.com A QUALITY DEVELOPMENT BY



Chichester House
91 Moss Lane East, Manchester, M15 5GY

0161 546 3215 www.theprimegroupuk.com

Cushman & Wakefield give notice to anyone who may read these particulars as follows: 1. These particulars are prepared for the guidance only of prospective purchasers. They are intended to give a fair overall description of the property but are not intended to constitute part an offer or contract. 2. Any information contained herein (whether in the text, plans or photographs) is given in good faith but should not be relied upon as being a statement or representation of fact. 3. Nothing in these particulars shall be deemed to be a statement that the property is in good condition or otherwise not that any services or facilities are in good working order. 4. The photographs appearing in this brochure show only certain parts and aspects of the property at the time when the photographs were taken Certain aspects may have changed since the photographs were taken and is it should not be assumed that the property remains precisely as displayed in the photographs. Furthermore no assumptions should be made in respect of parts of the property which are not shown in the photographs. 5. Any areas, measurements or distances referred to herein are approximate only. 6. Wherever there is reference in these particulars to the face that alterations have been carried out or that a particular use is made of any part of the property this is not intended to be a statement that any necessary planning, building regulations or other consents have been obtained and these matters must be verified by any intending purchaser. 7. Descriptions of a property are inevitably subjective and the descriptions contained herein are used in good faith as an option and not by way of statement or fact.



