



SUPERB CONNECTIONS

THE PERFECT APPROACH

A SMART LOCATION

LOCAL AMENITIES

1 CITY APPROACH

PLANS

GALLERY

2 CITY APPROACH

PLANS

GALLERY

AVAILABILITY

CONNECTIVITY

CONTACT

CITYAPPROACH

ALBERT ST, ECCLES, MANCHESTER M30 OBG





SUPERB CONNECTIONS

THE PERFECT APPROACH

A SMART LOCATION

LOCAL AMENITIES

1 CITY APPROACH

PLANS

GALLERY

2 CITY APPROACH

PLANS

GALLERY

AVAILABILITY

CONNECTIVITY

CONTACT



ALBERT ST, ECCLES, MANCHESTER M30 OBG















A PRIME POSITION

City Approach occupies a prime position adjacent to the M602, on the approach to Manchester City Centre, which can be reached in a matter of minutes. Located in the centre of Eccles, with MediaCityUK & Trafford Park and its extensive amenities, including the Trafford Centre, only 2 miles away.

Getting to work has never been easier. Whether its the daily commute or servicing clients within the North-West region and beyond City Approach offers the full range of connectivity. Eccles Metrolink station interchange is only 400m away, offering an alternative fast route into the city centre.

Eccles railway station is just 200m away. Services from Eccles run between Manchester Victoria (duration 7 minutes) and Liverpool Lime Street (54 minutes) via St Helens, making City Approach a superb location for your workforce.

The M602 connects directly to the city centre and to the west to the M60, M62 and on to the M61, M6 and beyond. The local travel to work catchment area confirms City Approach as an ideal base for any business.

Manchester Airport can be reached in less than 20 minutes providing direct flights to over 200 worldwide destinations.

We've found the opportunities for growth, transport links in Eccles along with access to a quality talent pool for recruitment extremely beneficial to the business.

Andrew Bennison *Managing Director of Prospect Games*



SUPERB CONNECTIONS

THE PERFECT APPROACH

A SMART LOCATION

LOCAL AMENITIES

1 CITY APPROACH

PLANS

GALLERY

2 CITY APPROACH

PLANS

GALLERY

AVAILABILITY

CONNECTIVITY

CONTACT





SUPERB CONNECTIONS

THE PERFECT APPROACH

A SMART LOCATION

LOCAL AMENITIES

1 CITY APPROACH

PLANS

GALLERY

2 CITY APPROACH

PLANS

GALLERY **AVAILABILITY**

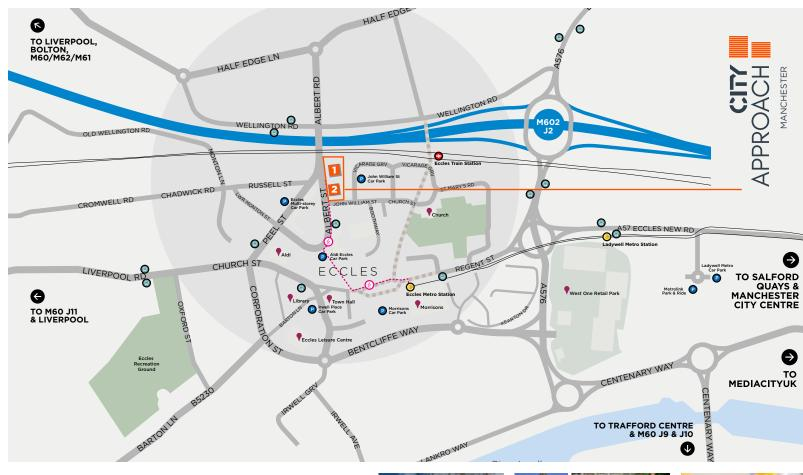
CONNECTIVITY

CONTACT

CITYAPPROACH

MANCHESTER M30 OBG





TIMES & DISTANCES

Train Stations

Eccles 2 mins

Manchester Victoria 16 mins 19 mins Manchester Piccadilly 35 mins = 18 mins

Liverpool Lime Street 1 hr = 48 mins

Metrolink Stations

Eccles **A** 4 mins

MediaCityUK 🗏 15 mins

St Peter's Square 30 mins

Bus

Albert Street Bus Stop ***1 min** Services 484, 70, 33

Eccles Interchange A 4 mins

Motorway

M602 Junction 2 a mins / 0.8 mile

M60 Junction 10 = 10 mins / 2 miles

M60 Junction 11 = 8 mins / 1.7 miles

Airports

Manchester International @ 20 mins / 14 miles

Liverpool John Lennon (a) 37 mins / 29 miles

Towns & Cities

Manchester City Centre = 17 mins / 5 miles

Liverpool = 50 mins / 30 miles

Bolton a 21 mins / 12 miles

Oldham @ 34 mins / 19 miles

Warrington = 31 mins / 16 miles

Chester = 52 mins / 43 miles









PERFECTLY PLACED FOR

WHILST AVOIDING THE CITY **CENTRE TRAFFIC JAMS ON THE DAILY COMMUTE**



SUPERB CONNECTIONS

THE PERFECT APPROACH

A SMART LOCATION

LOCAL AMENITIES

1 CITY APPROACH

PLANS

GALLERY

2 CITY APPROACH

PLANS

GALLERY

AVAILABILITY

CONNECTIVITY

CONTACT















ENJOY A MIX OF CAFES, RESTAURANTS, SHOPS AND TRANSPORT LINKS ALL WITHIN WALKING DISTANCE

Eccles town centre is only a short walk away, and is home to a whole host of retailers and popular places to eat and drink. Eccles shopping centre houses includes household names such as Boots & Wilkos and is also only moments away on foot. West One Retail park, within a short drive, hosts W H Smith, Pure Gym & Subway amongst others.













CITYAPPROACH MANCHESTER M30 OBG



A LONE FOR LOCAL











SUPERB CONNECTIONS

THE PERFECT APPROACH

A SMART LOCATION

LOCAL AMENITIES

1 CITY APPROACH

PLANS

GALLERY

2 CITY APPROACH

PLANS

GALLERY

AVAILABILITY

CONNECTIVITY

CONTACT





















SUPERB CONNECTIONS

THE PERFECT APPROACH

A SMART LOCATION

LOCAL AMENITIES

1 CITY APPROACH

PLANS

GALLERY

2 CITY APPROACH

PLANS

GALLERY

AVAILABILITY

CONNECTIVITY

CONTACT



**CITYAPPROACH

An impressive eleven storey office building offering high quality refurbished office suites, 1 City Approach provides up to 4,860 sq ft of high quality office space on each floor with 10 floors of space available in total. The property is managed by an onsite building manager and monitored 24 hours a day via CCTV.

Onsite barrier-controlled car parking is available at a ratio of 1 space per 443 sq ft. In addition to the onsite parking facilities, there is a plentiful supply of local free and pay and display parking immediately adjacent to the building on John William Street and Vicarage Grove. The property also provides a safe and secure bike hub which can be located on the ground level of the multi-storey car park.

The office accommodation is refurbished to a high standard, incorporating the following specifications:

- Suspended ceilings with low glare light fittings
- Perimeter heating / comfort cooling
- 3 compartment perimeter and central core trunking
- Double glazing
- Monitored CCTV covering car park and communal areas
- Superfast broadband connection
- Male, female and disabled WCs
- 24-hour / 7-day security card access
- Meeting room/conference facility in 1 City Approach (for up to 50 people)
- On-site shower facilities

Two passenger lifts provide access to all upper floors from the ground floor reception area.

City Approach benefits from a new coffee lounge providing refreshment facilities by independent coffee vending company Broderick's, which can be located on the corner of 1 City Approach.











SUPERB CONNECTIONS

THE PERFECT APPROACH

A SMART LOCATION

LOCAL AMENITIES

1 CITY APPROACH

PLANS

GALLERY

2 CITY APPROACH

PLANS

GALLERY

AVAILABILITY

CONNECTIVITY

CONTACT



CITYAPPROACH

ALBERT ST, ECCLES, MANCHESTER M30 OBG

FLOOR PLANS

1 City Approach can provide whole floors of 4,860 sq ft, which can be combined to provide larger accommodation or can be subdivided to suit an individual occupier's requirements from circa 430 sq ft. Bespoke space planning can be provided for larger requirements.





SUPERB CONNECTIONS

THE PERFECT APPROACH

A SMART LOCATION

LOCAL AMENITIES

1 CITY APPROACH

PLANS

GALLERY

2 CITY APPROACH

PLANS

GALLERY

AVAILABILITY

CONNECTIVITY

CONTACT









SUPERB CONNECTIONS

THE PERFECT APPROACH

A SMART LOCATION

LOCAL AMENITIES

1 CITY APPROACH

PLANS

GALLERY

2 CITY APPROACH

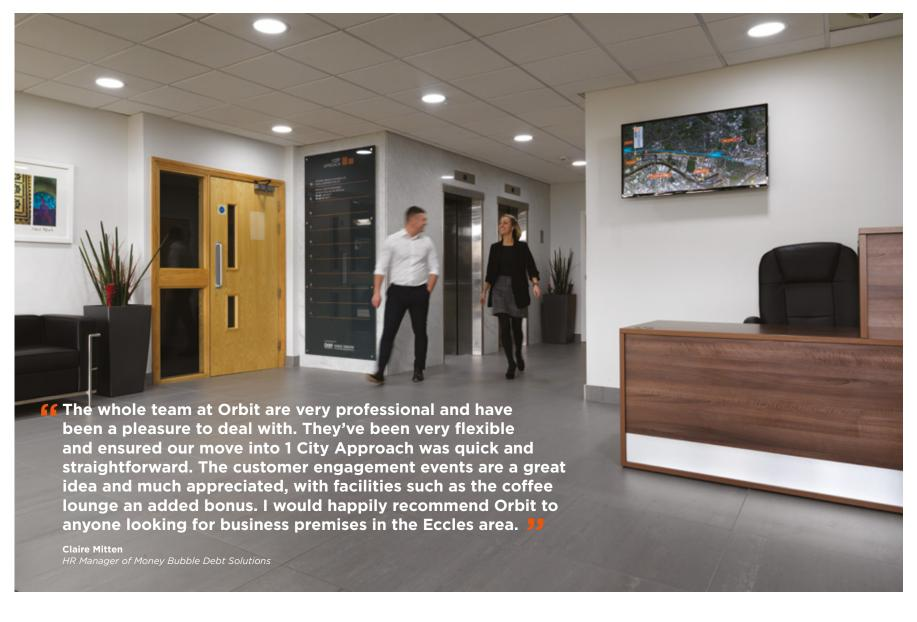
PLANS

GALLERY

AVAILABILITY

CONNECTIVITY

CONTACT



CITYAPPROACH ALBERT ST, ECCLES,







SUPERB CONNECTIONS

THE PERFECT APPROACH

A SMART LOCATION

LOCAL AMENITIES

1 CITY APPROACH

PLANS

GALLERY

2 CITY APPROACH

PLANS

GALLERY

AVAILABILITY

CONNECTIVITY

CONTACT



CITYAPPROACH

ALBERT ST, ECCLES, MANCHESTER M30 OBG







SUPERB CONNECTIONS

THE PERFECT APPROACH

A SMART LOCATION

LOCAL AMENITIES

1 CITY APPROACH

PLANS

GALLERY

2 CITY APPROACH

PLANS

GALLERY

AVAILABILITY

CONNECTIVITY

CONTACT









SUPERB CONNECTIONS

THE PERFECT APPROACH

A SMART LOCATION

LOCAL AMENITIES

1 CITY APPROACH

PLANS

GALLERY

2 CITY APPROACH

PLANS

GALLERY

AVAILABILITY

CONNECTIVITY

CONTACT







SUPERB CONNECTIONS

THE PERFECT APPROACH

A SMART LOCATION

LOCAL AMENITIES

1 CITY APPROACH

PLANS

GALLERY

2 CITY APPROACH

PLANS

GALLERY

AVAILABILITY

CONNECTIVITY

CONTACT









SUPERB CONNECTIONS

THE PERFECT APPROACH

A SMART LOCATION

LOCAL AMENITIES

1 CITY APPROACH

PLANS

GALLERY

2 CITY APPROACH


PLANS

GALLERY

AVAILABILITY

CONNECTIVITY

CONTACT



2 CITYAPPROACH

2 City Approach is an impressive eight storey office building in the heart of Eccles, offering quality refurbished office suites of up to 4,709 sq ft on each floor. A high-quality reception area welcomes staff and visitors alike, with a dedicated building manager on duty during office hours.

Within the building there are a number of managed offices available on flexible licences, in addition to a 12 person meeting room available for hire, ideal facilities for small and growing businesses.

The office suites offer a high specification and incorporate the following features:

- Suspended ceilings with low glare light fittings
- Perimeter heating / comfort cooling
- 3 compartment perimeter and central core trunking
- Double glazing
- CCTV covering car park and communal areas
- Superfast broadband connection providing up to 100Mb
- Male, female and disabled WCs
- 24-Hour / 7-day security card access
- Secure barrier controlled car parking and CCTV security cameras
- Meeting room/conference facility in 1 City Approach (for up to 50 people
- Shower facilities in 1 City Approach

Onsite barrier-controlled car parking is available at a ratio of 1 space per 443 sq ft. In addition to the onsite parking facilities, there is a plentiful supply of local free and pay and display parking immediately adjacent to the building on John William Street and Vicarage Grove. The property also provides a safe and secure bike hub which can be located on the ground level of the multi-storey car park.

Two passenger lifts provide access to all upper floors from the ground floor reception area.

City Approach benefits from a new coffee lounge providing refreshment facilities by independent coffee vending company Broderick's, which can be located on the corner of 1 City Approach.











SUPERB CONNECTIONS

THE PERFECT APPROACH

A SMART LOCATION

LOCAL AMENITIES

1 CITY APPROACH

PLANS

GALLERY

2 CITY APPROACH

PLANS

GALLERY

AVAILABILITY

CONNECTIVITY

CONTACT



CITYAPPROACH

ALBERT ST, ECCLES, MANCHESTER M30 OBG

FLOOR PLANS

2 City Approach can provide whole floors of 4,709 sq ft, which can be combined to provide larger accommodation or can be subdivided to suit an individual occupier's requirements from circa 430 sq ft. Bespoke space planning can be provided for larger requirements.





SUPERB CONNECTIONS

THE PERFECT APPROACH

A SMART LOCATION

LOCAL AMENITIES

1 CITY APPROACH

PLANS

GALLERY

2 CITY APPROACH

PLANS

GALLERY

AVAILABILITY

CONNECTIVITY

CONTACT









SUPERB CONNECTIONS

THE PERFECT APPROACH

A SMART LOCATION

LOCAL AMENITIES

1 CITY APPROACH

PLANS

GALLERY

2 CITY APPROACH

PLANS

GALLERY

AVAILABILITY

CONNECTIVITY

CONTACT









SUPERB CONNECTIONS

THE PERFECT APPROACH

A SMART LOCATION

LOCAL AMENITIES

1 CITY APPROACH

PLANS

GALLERY

2 CITY APPROACH

PLANS

GALLERY

AVAILABILITY

CONNECTIVITY

CONTACT









SUPERB CONNECTIONS

THE PERFECT APPROACH

A SMART LOCATION

LOCAL AMENITIES

1 CITY APPROACH

PLANS

GALLERY

2 CITY APPROACH

PLANS

GALLERY

AVAILABILITY

CONNECTIVITY

CONTACT









SUPERB CONNECTIONS

THE PERFECT APPROACH

A SMART LOCATION

LOCAL AMENITIES

1 CITY APPROACH

PLANS

GALLERY

2 CITY APPROACH

PLANS

GALLERY

AVAILABILITY

CONNECTIVITY

CONTACT









SUPERB CONNECTIONS

THE PERFECT APPROACH

A SMART LOCATION

LOCAL AMENITIES

1 CITY APPROACH

PLANS

GALLERY

2 CITY APPROACH


PLANS

GALLERY

AVAILABILITY

CONNECTIVITY

CONTACT









66 The offices at City Approach are very presentable and affordable with flexible contracts. There is also the opportunity to grow into larger space which is an important factor when growing a small business. 33

John Critchley Development Director of The 4th Utility

THE BUILDINGS

SUPERB CONNECTIONS

THE PERFECT APPROACH

A SMART LOCATION

LOCAL AMENITIES

1 CITY APPROACH

PLANS

GALLERY

2 CITY APPROACH

PLANS

GALLERY

AVAILABILITY


CONNECTIVITY

CONTACT

FLEXIBLE SUITES / INDIVIDUAL FLOORS

1 City Approach provides 52,700 sq ft of high quality office space over 10 floors, each comprising approximately 4,860 sq ft providing the ideal solution for businesses.

Onsite barrier-controlled car parking is available at a ratio of 1 space per 443 sq ft together with a plentiful supply of local free and pay and display parking immediately adjacent to the building.



1 CITY APPROACH

AVAILABILITY

For current availability please refer to the enclosed schedule or contact Orbit Developments on 01625 588200 or www.orbit-developments.co.uk

CAR PARKS

Barrier controlled "Secure by Design" car parking is located to the rear of the building, providing an ample mixture of ground level and multi-storey spaces.

Visitors to City Approach can also take advantage of nearby local authority car park on John William Street and street parking bays provide free parking for 30 minutes located on Vicarage Grove.

EPC

Energy Performance Certificates for both 1 and 2 City Approach can be provided on request.




FLEXIBLE SUITES

2 City Approach can offer suites from 200 sq ft in an impressive eight storey office building with quality refurbished office suites of up to 4,709 sq ft on each floor.

Within the building there are a number of managed offices available on flexible licences. in addition to a 12 person meeting room available for hire, ideal facilities for small and growing businesses.

CITYAPPROACH





SUPERB CONNECTIONS

THE PERFECT APPROACH

A SMART LOCATION

LOCAL AMENITIES

1 CITY APPROACH

PLANS

GALLERY

2 CITY APPROACH

PLANS


GALLERY

AVAILABILITY

CONNECTIVITY

CONTACT

SUPIER FAST





CONNECTIVITY

City Approach provides the latest high speed connectivity as required for the modern-day business, including;

- Super-Fast Internet & Phones
- 30Mb, 50Mb & 100Mb services
- Excellent value
- Get connected within 24 hours.



SUPERB CONNECTIONS

THE PERFECT APPROACH

A SMART LOCATION

LOCAL AMENITIES

1 CITY APPROACH

PLANS

GALLERY

2 CITY APPROACH

PLANS


GALLERY

AVAILABILITY

CONNECTIVITY

CONTACT





VIEWING & FURTHER INFORMATION

For viewing arrangements, rents and further details please contact Orbit Developments or one of our joint agents.

www.cityapproach.com



01625 588200 www.orbit-developments.co.uk





Misrepresentation Act 1967. Unfair Contract Terms Act 1977 The Property Misdescriptions Act 1991. These particulars are issued without any responsibility on the part of the agent and are not to be construed as containing any representation or fact upon which any person is entitled to rely. Neither the agent nor any person in their employ has any authority to make or give any representation or warranty whatsoever in relation to the property. February 2020. RB&Co 0161 833 0555. www.richardbarber.co.uk