







Target accreditation BREEAM Excellent



6 minutes to M4, J23a BUILT IN 12 MONTHS FROM AGREEMENT FOR LEASE

TO LET: UP TO CIRCA 622,000 SQ FT (57,135 SQ M)

Changing spaces in Newport

St. Modwen Park Newport provides flexible opportunities to the occupier market within the industrial and logistics sectors.

St. Modwen Park Newport is a key strategic site, where 213,000 sq ft of industrial and logistics warehouses are already complete (as of Q4 2022). This 100 acre business park is strategically located at the gateway to South Wales, around 18 miles from Cardiff and 25 miles from Bristol. Junction 23a of the M4 motorway is within 4 miles via the A4810/Queen's Way.

Units 8-10 are to be delivered in Q3 2023. Amazon was the first unit on the estate. Mitel and Genpower were built in 2021. To the rear of the site is CAF Rail UK's purpose built train assembly facility. Phase 3 of the project, comprising of units 4-7, completed at the end of 2022.

The remainder of the site has outline planning consent for further development, available on a build to suit basis. These opportunities provide up to circa 622,000 sq ft in a single unit, or via a combination of smaller unit sizings to suit individual occupier needs.

Why choose Newport?



Part of a 100 acre business park





Ideally located for national distribution



Swan Standard



Excellent road, rail, air and for up to 622,000 sq ft sea links, with the city served by the Port of Newport



365 days of the year



Two international airports within 45 minutes of the city



Net Zero Carbon operational to offices



Why choose

Newport?

Newport is a major commercial location at the gateway to South Wales, benefitting from a strong local labour force and excellent transport links.



labour pool



79.7% of the population are economically active, as opposed to 75.7% (Wales average) and 79.1% (UK average)





Nearly half a million economically active people within 30 minutes' drive of the city



Average (median) full time weekly wage of £550 (6.25% lower than the UK average)



employment hub Newport is projected to have the greatest population increase (7.2%) of all Welsh

local authorities

by 2028



Excellent road, rail, air and sea links with the city served by the Port of Newport

TRAVEL DISTANCES



CITIES/MAJOR TOWNS

18 miles Cardiff Bristol 25 miles Swindon 6o miles Birmingham 106 miles 121 miles Southampton London 130 miles



RAIL FREIGHT TERMINALS

Port of Newport 3.5 miles Port of Bristol 19 miles



AIRPORTS

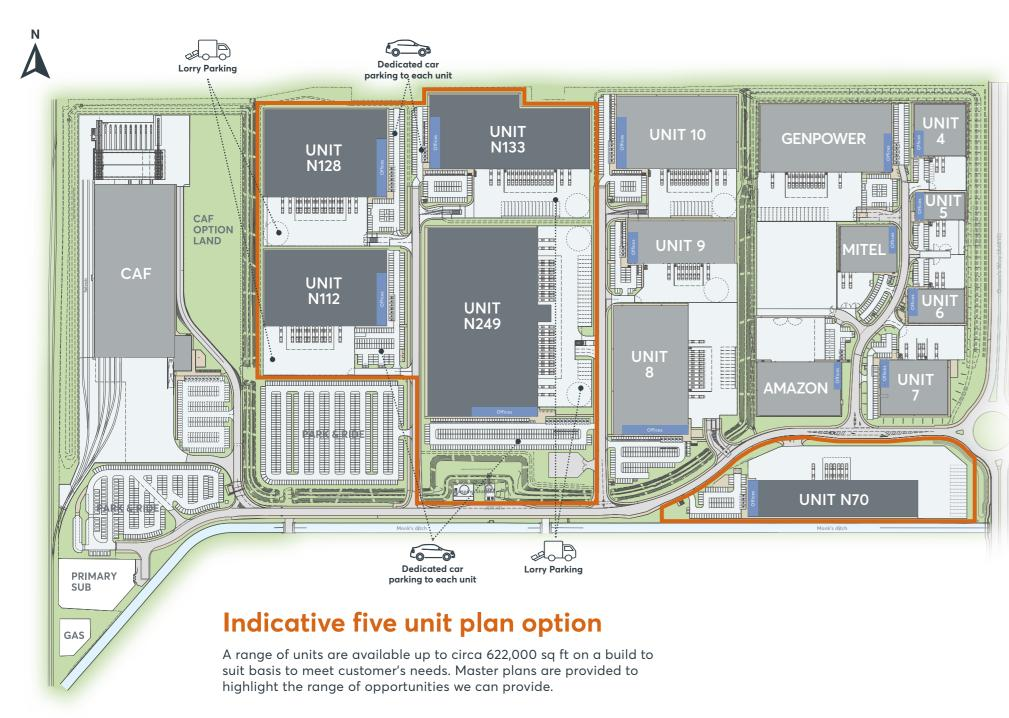
Bristol 29 miles Cardiff 33 miles Birmingham 100 miles 118 miles Heathrow



MAJOR ROADS

1.5 miles 4 miles M4, Junction 23a A449 4 miles 16 miles





Schedule of accommodation









PV solar panels. Roofs designed to take 100% PV as standard



Office space with Up to 8 MVA lift and flexible of power supply undercroft area



charging



15% roof lights



Up to 25+m internal height subject to planning

Five unit plan option

	UNIT N249	UNIT N133	UNIT N128	UNIT N112	UNIT N70
WAREHOUSE INC. GROUND FLOOR CORE & STAIR	227,554 SQ FT (21,140 SQ M)	118,293 SQ FT (10,990 SQ M)	116,520 SQ FT (10,825 SQ M)	100,705 SQ FT (9,356 SQ M)	66,475 SQ FT (6,176 SQ M)
GROUND FLOOR TRANSPORT OFFICE	1,665 SQ FT (155 SQ M)	1,665 SQ FT (155 SQ M)			
FIRST FLOOR OFFICE INC. CORE & STAIR	6,200 SQ FT (576 SQ M)	3,889 SQ FT (361 SQ M)	3,837 SQ FT (356 SQ M)	5,571 SQ FT (518 SQ M)	3,775 SQ FT (351 SQ M)
FIRST FLOOR TRANSPORT OFFICE	1,642 SQ FT (153 SQ M)	1,642 SQ FT (153 SQ M)			
SECOND FLOOR OFFICE INC. CORE & STAIR	6,200 SQ FT (576 SQ M)	3,889 SQ FT (361 SQ M)	3,837 SQ FT (356 SQ M)	5,571 SQ FT (518 SQ M)	
THIRD FLOOR PLANT DECK & STAIR	6,200 SQ FT (576 SQ M)	3,889 SQ FT (361 SQ M)	3,837 SQ FT (356 SQ M)		
TOTAL	249,461 SQ FT (23,176 SQ M)	133,267 SQ FT (12,381 SQ M)	128,031 SQ FT (11,894 SQ M)	111,847 SQ FT (10,392 SQ M)	70,250 SQ FT (6,527 SQ M)

^{*}All floor areas are approximate gross internal areas.

Site plan is indicative.





Lorry Parking

CAF OPTION LAND UNIT 9 UNIT N622 CAF

GENPOWER

AMAZON

UNIT N70

Indicative one unit plan option

A one unit option is available up to circa 622,000 sq ft on a build to suit basis to meet customer's needs. Master plans are provided to highlight the range of opportunities we can provide.

Dedicated car

parking to the unit

Schedule of accommodation









panels

Office space with lift and flexible undercroft area



Up to 8 MVA of power supply



charging



15% roof lights



Up to 25+m internal height subject to planning

One unit plan option

	UNIT N622	
WAREHOUSE	573,973 SQ FT (53,324 SQ M)	
GF CORE	4,796 SQ FT (445 SQ M)	
FIRST FLOOR OFFICES	13,196 SQ FT (1,226 SQ M)	
SECOND FLOOR OFFICES	9,912 SQ FT (921 SQ M)	
THIRD FLOOR OFFICES	9,912 SQ FT (921 SQ M)	
FOURTH FLOOR PLANT DECK	9,912 SQ FT (921 SQ M)	
DOCK LOADING DOORS	88	
LEVEL LOADING DOORS	15	
TOTAL	621,701 SQ FT (57,758 SQ M)	

^{*}All floor areas are approximate gross internal areas.



PRIMARY SUB

The Swan standard

St. Modwen Parks embody our core purpose – to change places and create better futures.

The Swan Standard delivers improved quality, sustainable and consistent developments across the St. Modwen Logistics portfolio that impact positively on both the environment and local communities.

Through thoughtful and considered design, we have crafted a philosophy that we believe will have positive and tangible benefits for our customers.

High quality office and warehouse specification, designed with the customer in mind, focusing on health and wellbeing, sustainability and net carbon reduction.

- 75% enhancement on building regulations for air leakage
- 30% better than current requirements for embedded carbon
- Delivered by industry leading supply chain
- Sustainable environments addressing wellbeing
- Designed for flexibility and low operational cost
- Quality materials throughout
- Operational life cycle recycling
- Flexible office space for future fitout
- Low energy use
- Net carbon zero embedded



AAA rated white goods



Refreshment stations



Smart metering



Low VOC/ organic paints



Acoustic control



Intelligent LED lighting




Natural light



Low energy lifts

















All new strategic land projects will achieve **Net Biodiversity Gain of no less than 10%**



New buildings over 100k will be fitted with PV panelling to ensure the building achieves an EPC A+ rating and an operationally Net Zero Carbon office



All buildings will be designed and built in line with our 2022 Building Code



We aim to divert 95% of all construction waste away from land fill



All new buildings will be served via 'Green Tarif' energy



All St. Modwen Parks will be designed to reflect **the very best aspects of the Park Code**



All new buildings will be fitted with **SMART** Automated Energy Readers



All new buildings will have **EV charging stations** serving 20% of all car parking spaces



Our average Considerate Constructors Scheme (CCS) score will be 40/50 Sustainability is a key focus for us and our desire to meet carbon neutrality targets is one of the many elements captured in the Swan Standard. It also assists our customers in driving forward their own sustainability agendas, which are more ambitious now than ever before.

The Swan Standard provides a consistent approach to the development of land, construction of warehouse units and the ongoing management of our logistics and industrial parks.

All parks will be fully compliant with the Swan Standard by 2023, which in turn will help deliver on 10% biodiversity net gains on new developments and become net zero carbon by 2025.

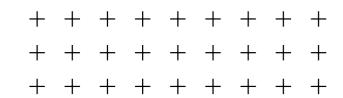


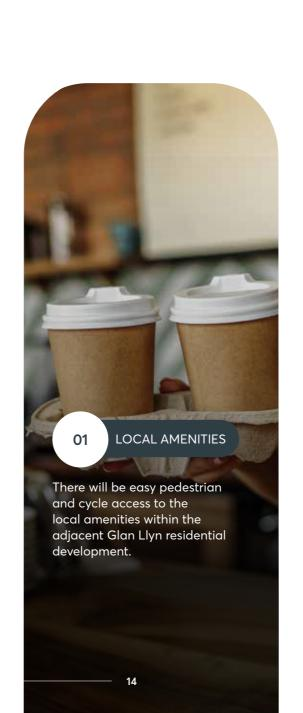
A great space


for people

Designed with our customers in mind, our primary goal is to create places where business can thrive, people want to work and that benefit the wider community.


The Swan Standard goes beyond just warehousing. Our parks will offer enhancements across transport, security, environment and wellbeing to help create truly better futures.



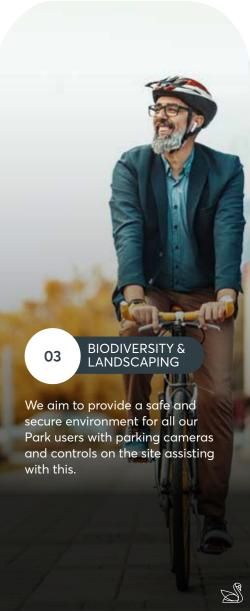








ST. MODWEN PARKNEWPORT





Our responsible

business ambitions

Helping customers achieve their strategic objectives is at the heart of our business and we understand how vital environmental, social and corporate responsibility is to our customers.

In practice, through our Swan Standard, this means we're committed to meeting or exceeding our own responsible business ambitions and aligning sustainability goals to one core purpose of changing places and creating better futures.

At St. Modwen Park Newport we have turned part of the former steelworks into a high-quality location for businesses to thrive and have enhanced the natural environment in the process.

THE SWAN STANDARD IS A CRUCIAL COMPONENT IN HELPING US TO ACHIEVE OUR RESPONSIBLE BUSINESS AMBITIONS:







Biodiversity & sustainable environments ambition



Diversity & inclusions



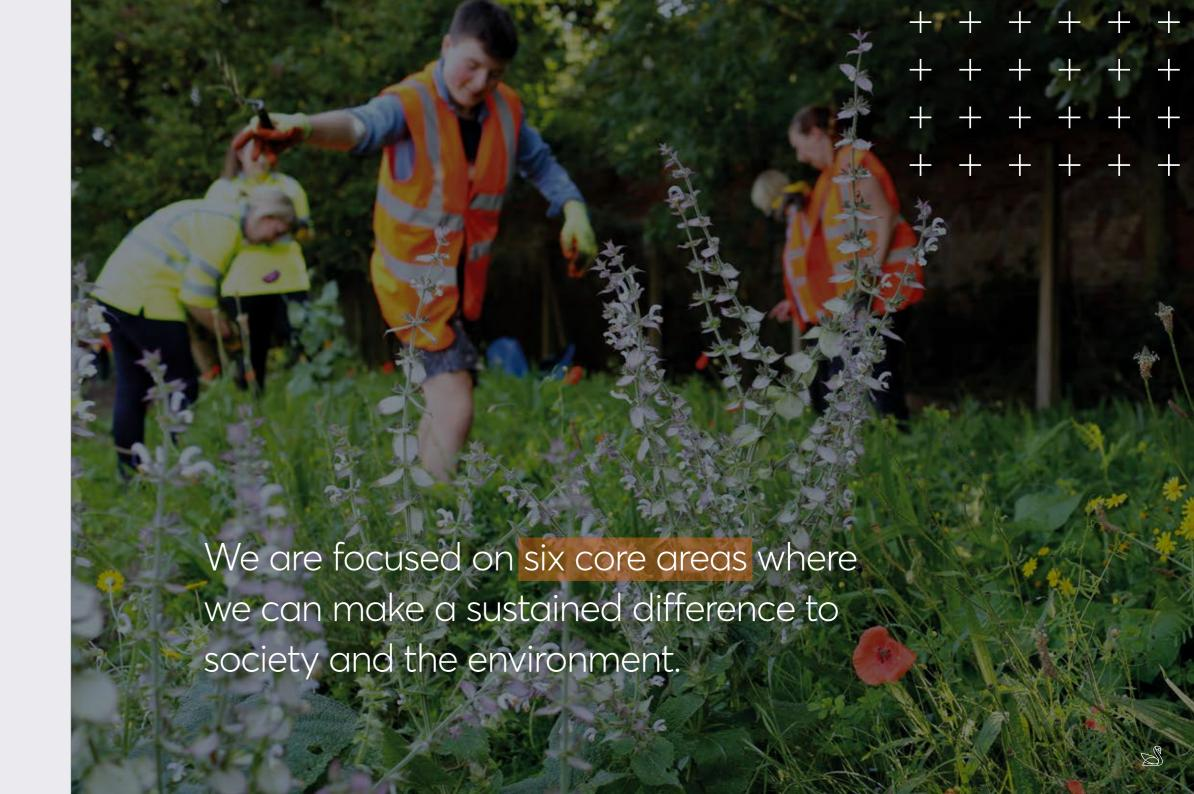
Educati



Health & wellbeing



Responsible operating practices & partnerships





ST. MODWEN PARK NEWPORT

About St. Modwen Logistics

St. Modwen Logistics designs, develops and manages high-quality urban and big-box warehouse space

Concentrated around major transportation networks, key logistics corridors and conurbations our parks serve the needs of customers to expand their businesses, employ local people and support economic growth. Our customers include global logistics and e-commerce organisations as well as significant national and regional enterprises of all sizes.

St. Modwen is committed to ESG, our Responsible Business approach includes a set of ambitious goals where we can make a sustained difference to society, our stakeholders and the environment. Our Parks showcase the St. Modwen

Swan Standard - a set of industry-leading sustainable development guidelines with a focus on responsible building practices, meeting our customers operational needs and the wellbeing of their employees.

Our team of dedicated experts ensure

planning is approved to bring forward sites for both speculative and build-tosuit development; deliver quality buildings through diligent project delivery teams; and ensure customer needs are met by welcoming them and responding to their needs throughout the duration of occupancy at St. Modwen Parks.



Part of St. Modwen Developments Ltd.

(Owned by Blackstone)



We maintain and manage our space



Across 676 units



Experts in the planning process



Dedicated team of 60 skilled professionals



Of warehouse space spanning 50 parks nationwide

Our Values



We unlock potential

We have a rich heritage of improving communities through regeneration, so we see the potential in every opportunity. We overcome challenges, learn and evolve to create something better.



We're joined up

We collaborate, share expertise and work with people, ideas and opportunities to create better outcomes for the long term. We aspire to create a strong team culture.



We build quality outcomes

We always strive to deliver quality outcomes for which we will be accountable and of which we can be proud today and for the future.



We do what we say

We have a vision for the future, make lasting commitments and deliver on our promises.



We do the right thing

We always act with integrity, honesty and respect and put safety first (before anything else).



Creating better futures.





NP19 4QZ

HANNAH BRYAN-WILLIAMS



hannah.bryan-williams@stmodwen.co.uk

BEN QUARRIE



ben.quarrie@stmodwen.co.uk









Chris Yates M: 07850 658 050

E: chris.yates@cushwake.com

Rob Ladd

M: 07912 798 717

E: rob.ladd@cushwake.com



Neil Francis

M: 07766 511 983 E: neil.francis@knightfrank.com

Russell Crofts

M: 07990 707 723

E: russell.crofts@knightfrank.com



Heather Lawrence

M: 07791 022 372

E: heather.lawrence@eu.jll.com

Kate Openshaw

M: 07592 122 070

E: kate.openshaw@eu.jll.com